Many Pressure Wires in the Cath Lab: Pros and Cons

William F. Fearon, MD Professor of Medicine Director, Interventional Cardiology Stanford University School of Medicine



Disclosure Statement of Financial Interest

Within the past 12 months, I or my spouse/partner have had a financial interest /arrangement or affiliation with the organization(s) listed below

<u>Affiliation/Financial Relationship</u> Grant/ Research Support:	<u>Company</u> Abbott, Medtronic, CathWorks,
Consulting Fees/Honoraria:	
Major Stock Shareholder/Equity Interest:	
Royalty Income:	
Ownership/Founder:	
Salary:	NIH R61 HL139929-01A1 (PI)
Intellectual Property Rights:	
Other Financial Benefit:	Minor Stock Options: HeartFlow

₩ S S

Various Pressure Wires and MicroCatheter Systems

- Traditional Wires
 - Abbott Vascular
 - Philips-Volcano

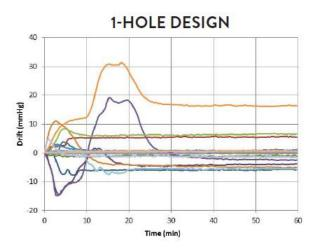
Next Generation Wires

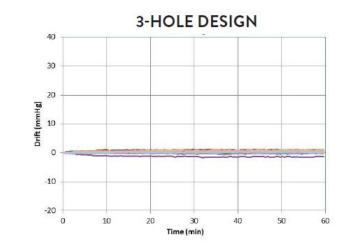
- Boston Scientific
- Opsens
- Microcatheter system
 Acist



Abbott Pressure Wire X

Unique FeaturesLess drift







Previous Sensor Jacket with single "window"

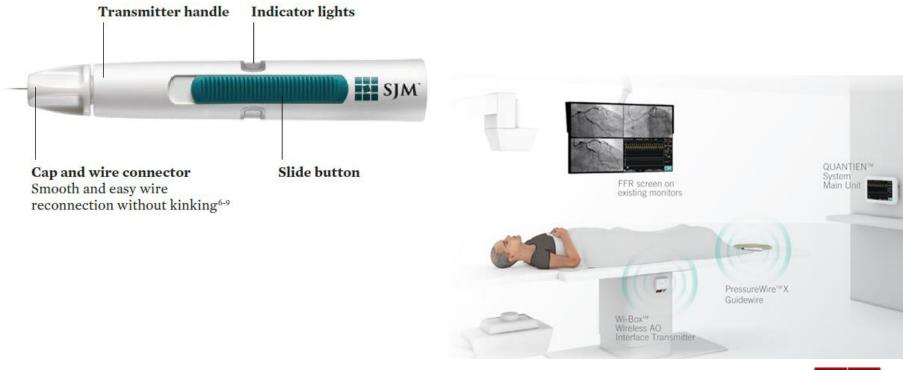


Updated Sensor Jacket with multiple, larger "windows"



Abbott Pressure Wire X

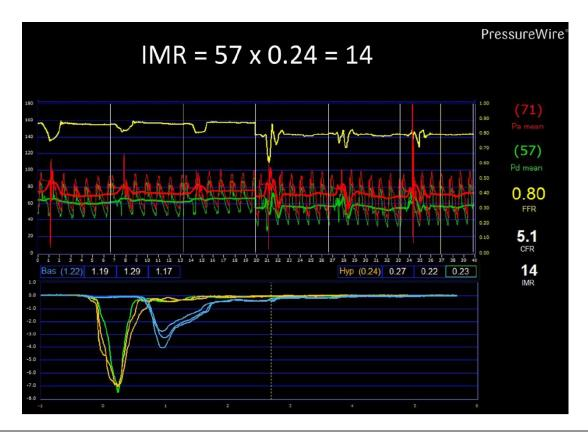
Unique Features Wireless technology





Abbott Pressure Wire

- Unique Features
 - Thermodilution allows calculation of IMR and CFR



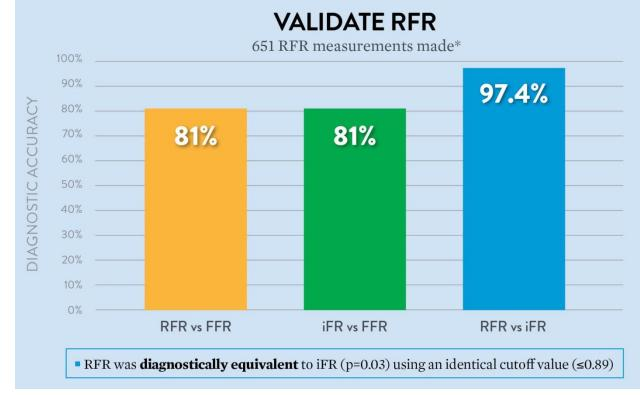


Circ Cardiovasc Interv 2017;10:e005361.

Abbott Pressure Wire

Unique Features

FDA approves resting index called Resting Fullcycle Ratio (RFR)

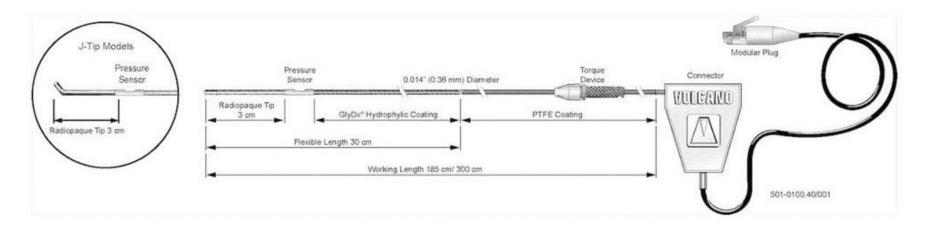




Svanerud J, et al. Eurointervention 2018;14:806-814.

Philips-Volcano Verrata Wire

Unique Features iFR technology



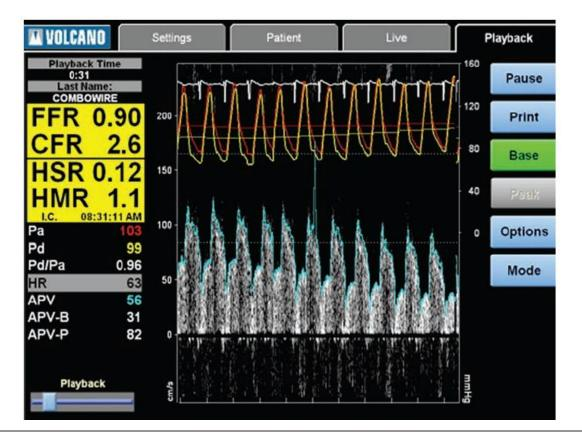




Philips-Volcano Combo Wire


Unique Features

Dual-tipped Doppler/Pressure sensor



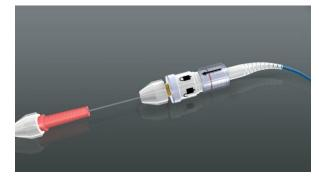


Boston Scientific Comet Wire



Potential Advantages of Comet Wire

- Less drift with fiber optic technology
- Behaves like a workhorse wire
- Easy integration in the cath lab





Provided by Boston Scientific

Polaris Multi-Modality System

- Intuitive software to decrease procedure time
- Hardware which integrates into the Polaris multi-modality FFR/IVUS system







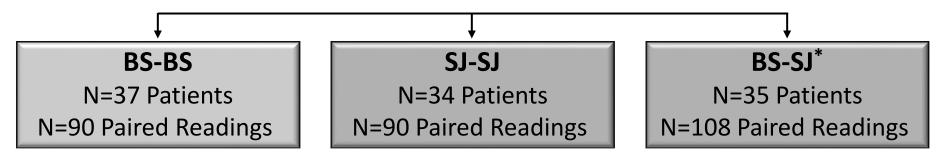


Provided by Boston Scientific

The COMET Trial

Randomized Comparison of Simultaneous Data from the Boston Scientific (BS) COMET[™] and the St Jude Medical (SJ) Pressure Wire

In cases in which FFR was clinically indicated, patients were randomized to one of 3 paired wire options

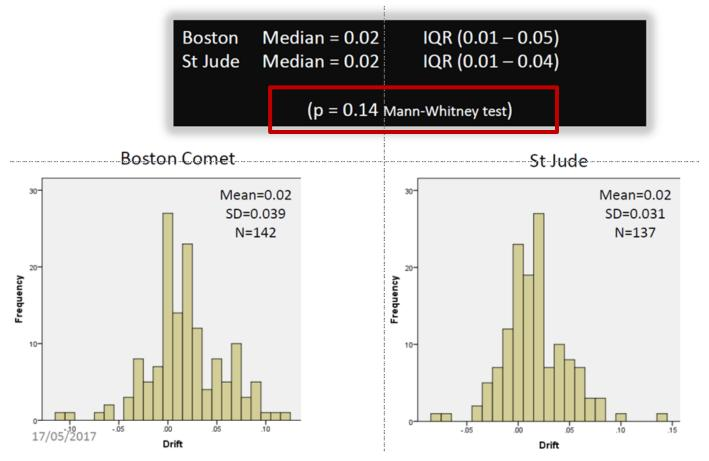




The COMET Trial

The Degree of Drift with Each Wire

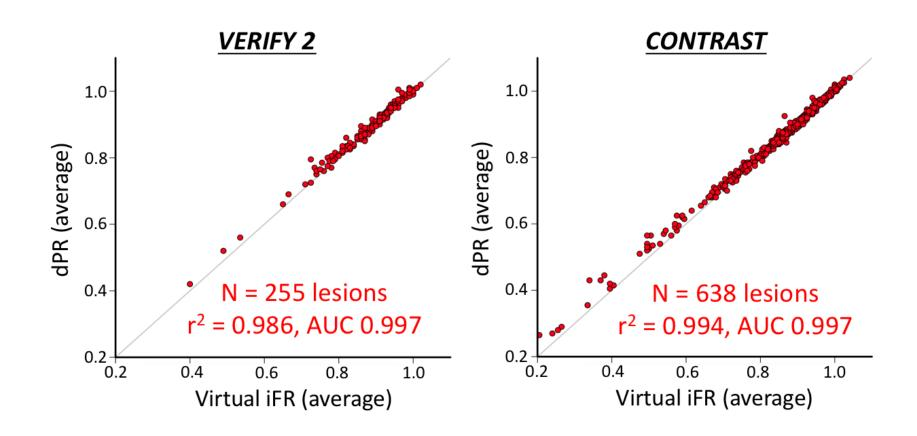
Observed Absolute Δ from Pd/Pa =1.0 at equalization



Curzen, et al. Eurointervention 2019;14:e1578-e1584.



Boston Scientific dPR vs iFR

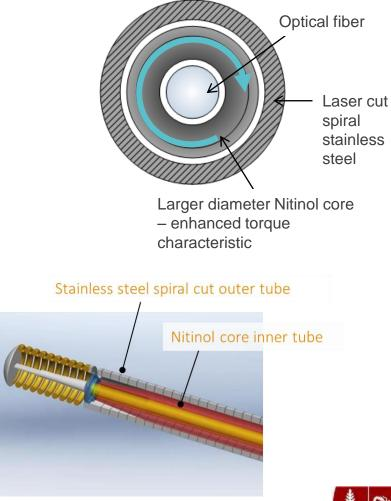




Johnson N, et al. Eur Heart J 2019; in press.

Opsens OptoWire

- Symmetrical and concentric guide wire construction closely mimic the full body of standard PCI guidewire for torque response.
- The use of Nitinol for improved torquability and kink resistance.
- The combination of laser cut stainless steel tube and Nitinol core tube provides excellent support.





Opsens OptoWire

Unique Features

Back end of wire not affected by saline or blood

No electrical contacts

required

Optical contact not affected by saline and blood.



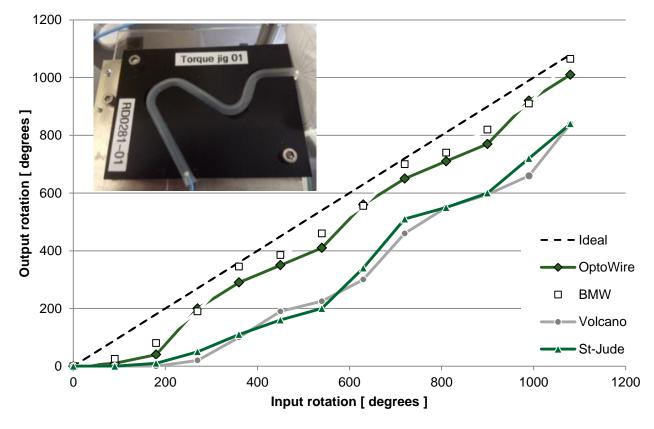
- Disconnect the guidewire from its cable and utilize like your standard PCI guidewire without fear of signal lost or drift.
- Freedom to perform PCI procedures on OptoWire
- *Confident reconnect* for multi vessels and post PCI FFR.



Opsens OptoWire

Unique Features

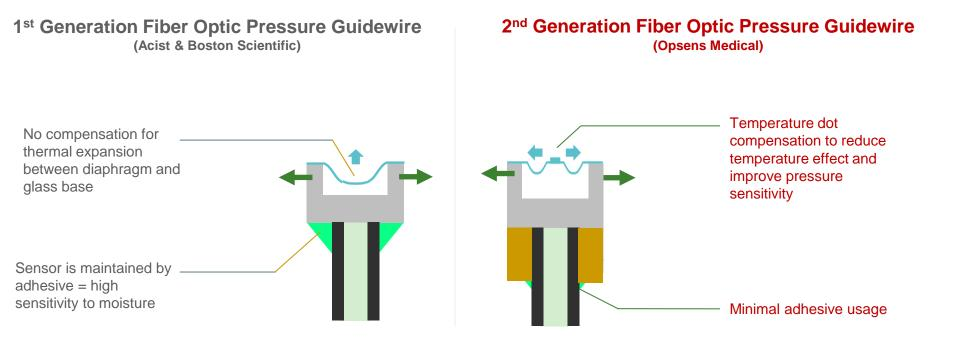
Improved torqueability



OptoWire Torque transmission compared with two existing pressure guide wires and BMW.




Opsens OptoWire Unique Features Less drift?

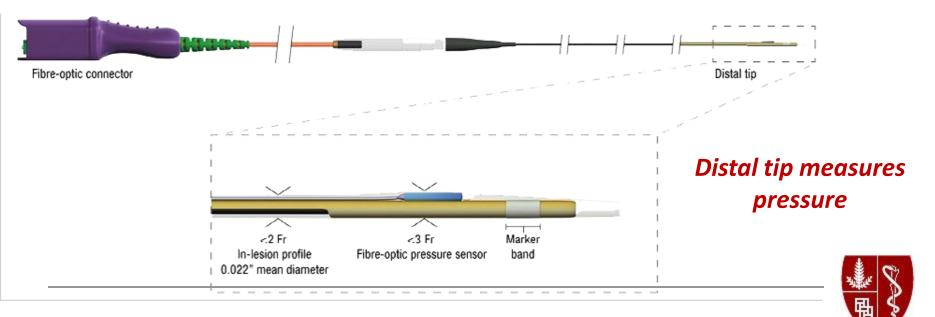




Acist: Navvus Microcatheter

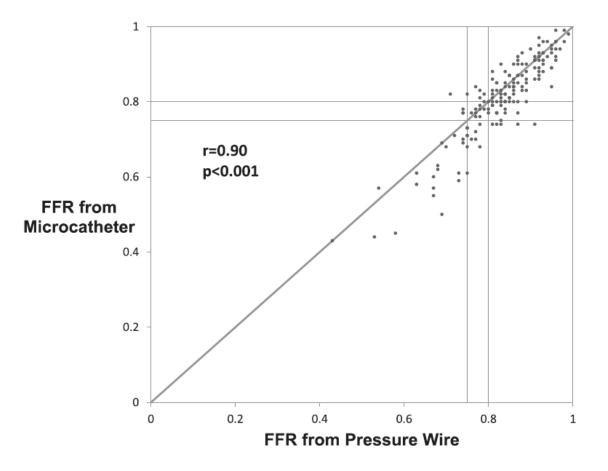


Purple connector attaches to console



ACIST-FFR Trial

169 patients had FFR measured with the microcatheter and compared with FFR measured with a pressure wire



The mean FFR from the microcatheter was lower than the pressure wire (0.81 vs. 0.83, p<0.001), but in only 3% of cases was the microcatheter FFR <0.75 while the pressure wire FFR was >0.80.



Circ Cardiovasc Interv 2017;10:e005905.

Acist: Navvus Microcatheter

Unique Features

 Delivers over workhorse wire allowing easy pullback and post-PCI assessment

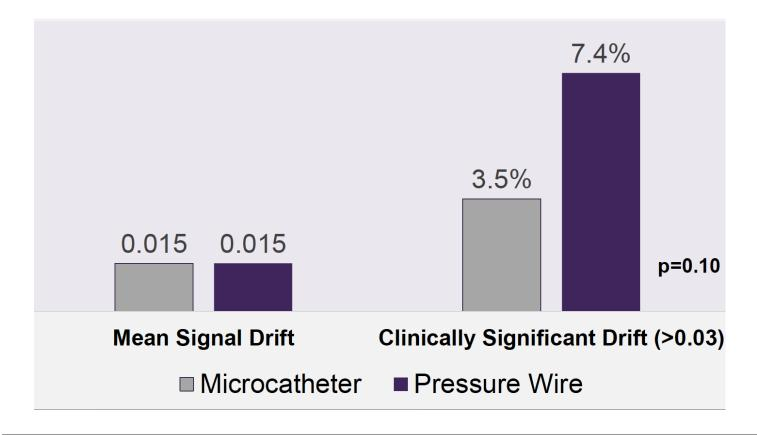




Acist: Navvus Microcatheter

Unique Features

Optical sensor may result in less drift





Circ Cardiovasc Interv 2017;10:e005905.

Comparing FFR Systems

Feature	Abbott	Acist	Boston	Opsens	Philips
Sensor	Piezo- Resistive	Optical	Optical	Optical	Piezo- Resistive
Torqueability	-	N/A	+	++	-
System	Guidewire	Microcath	Guidewire	Guidewire	Guidewire
Drift	-	+/-	+/-	++	-
Reconnection	-	N/A	+	++	-
Display	++	+	+	+	+
Data	++	-	-	-	+
Pressure/Flow	++	-	-	-	++
Co-Registration	-	-	-	-	++
Resting Index	RFR	dPR	DFR	dPR	iFR

Thank You!

